8U Division							
<b>8U</b>	Seed	Team	Wins	Loses	Win%	Pts Allowed	Pts Scored
	1	Acres Homes Bulldogs	4	0	1.000%	13	46
	2	Team Texas	2	2	0.500%	35	29
	3	Katy All Stars	1	2	0.333%	17	1
	4	GVG Giants	0	3	0.000%	3	0

### **Pool Play**

Game #	Visitor	Score	Home	Score	Day	Field	Time
Game 1	Acres Homes Bulldogs	21	Team Texas	6	Sat	3	9:00 AM
Game 2	Katy All Stars	1	GVG Giants	0	Sat	3	10:15 AM
Game 3	Team Texas	15	Katy All Stars	0	Sat	3	11:30 AM
Game 4	GVG Giants	0	Acres Homes Bulldogs	1	Sat	3	12:45 PM
Game 5	Acres Homes Bulldogs	1	Katy All Stars	0	Sat	3	2:00 PM
Game 6	GVG Giants	0	Team Texas	1	Sat	3	3:15 PM
Game 7	Acres Homes Bulldogs	14	Team Texas	7	Sat	3	3:15 PM

### **Elimination Bracket**



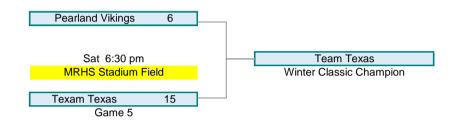
Seeding from Pool Play: The highest winning percentage will be utilized to calculate seeding. Tie-Breaker steps. For teams with identical winning percentage the following steps will be utilized to break a tie:

- 1. Head-Head (only applicable for two-way tie)
- i. Note: If three or more teams are tied the tie-breaker will begin with step 2.
- 2. Points Allowed
- 3. Points Scored
- 4. Coin Toss

9U Division							
	Seed	Team	Wins	Loses	Win%	Pts Allowed	Pts Scored
90	1	Team Texas	1	0	1.000%	6	15
	2	Pearland Vikings	0	1	0.000%	15	6

## **Pool Play**

## **Elimination Bracket**



Seeding from Pool Play: The highest winning percentage will be utilized to calculate seeding. Tie-Breaker steps. For teams with identical winning percentage the following steps will be utilized to break a tie:

1. Head-Head (only applicable for two-way tie)

i. Note: If three or more teams are tied the tie-breaker will begin with step 2.

2. Points Allowed

3. Points Scored

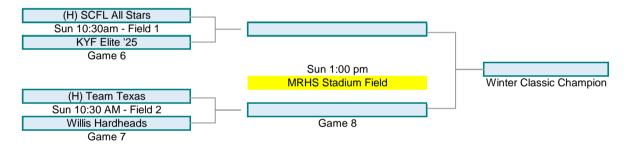
4. Coin Toss

10U Division							
	Seed	Team	Wins	Loses	Win%	Pts Allowed	Pts Scored
<b>10U</b>	1	SCFL All Stars	2	0	1.000%	0	49
	2	Team Texas	2	0	1.000%	20	41
	3	Willis Hardheads	1	1	0.500%	21	46
	4	KYF Elite '25	0	2	0.000%	39	0
	5	NAJIFF Elite	0	2	0.000%	56	0

**Pool Play** 

Game #	Visitor	Score	Home	Score	Day	Field	Time
Game 1	Team Texas	21	Willis Hardheads	20	Sat	1	10:15 AM
Game 2	SCFL All Stars	19	KYF Elite '25	0	Sat	1	11:30 AM
Game 3	NAJIFF Elite	0	SCFL All Stars	30	Sat	1	12:45 PM
Game 4	KYF Elite '25	0	Team Texas	20	Sat	1	2:00 PM
Game 5	Willis Hardheads	26	NAJIFF Elite	0	Sat	1	3:15 PM

### **Elimination Bracket**



Seeding from Pool Play: The highest winning percentage will be utilized to calculate seeding. Tie-Breaker steps. For teams with identical winning percentage the following steps will be utilized to break a tie:

- 1. Head-Head (only applicable for two-way tie)
- i. Note: If three or more teams are tied the tie-breaker will begin with step 2.
- 2. Points Allowed
- 3. Points Scored
- 4. Coin Toss

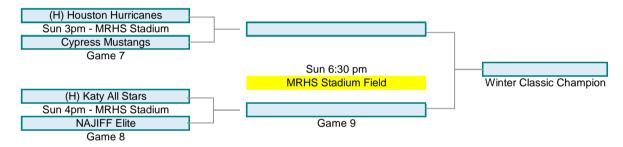
# 14U Division

Seed	Team	Wins	Loses	Win%	Pts Allowed	Pts Scored
1	Houston Hurricanes	3	0	1.000%	0	118
2	KYF All Stars	2	1	0.666%	72	39
3	NAJIFF Elite	0	3	0.333%	62	12
4	Cypress Mustangs	1	2	0.000%	68	33

#### **Pool Play**

Game #	Visitor	Score	Home	Score	Day	Field	Time
Game 1	Houson Hurricanes	46	KYF All Stars	0	Sat	Comp	9:00 AM
Game 2	Cypress Mustangs	6	NAJIFF Elite	13	Sat	Comp	10:15 AM
Game 3	KYF All Stars	26	NAJIFF Elite	20	Sat	Comp	12:45 PM
Game 4	Houson Hurricanes	36	Cypress Mustangs	0	Sat	Comp	2:00 PM
Game 5	Cypress Mustangs	6	KYF All Stars	13	Sat	Comp	4:00 PM
Game 6	NAJIFF Elite	0	Houston Hurricanes	36	Sat	Comp	5:15 PM

### **Elimination Bracket**



Seeding from Pool Play: The highest winning percentage will be utilized to calculate seeding. Tie-Breaker steps. For teams with identical winning percentage the following steps will be utilized to break a tie:

- 1. Head-Head (only applicable for two-way tie)
- i. Note: If three or more teams are tied the tie-breaker will begin with step 2.
- 2. Points Allowed
- 3. Points Scored
- 4. Coin Toss